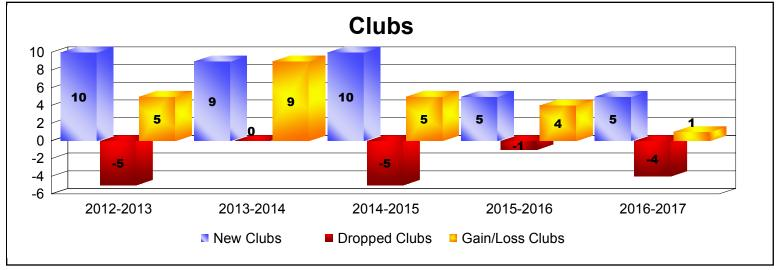
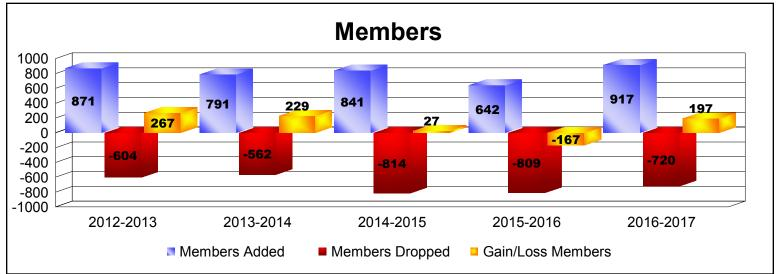
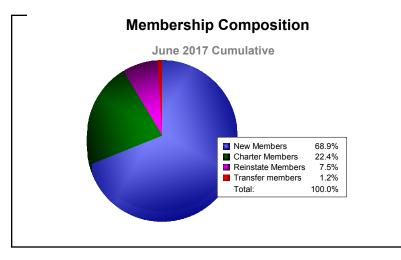
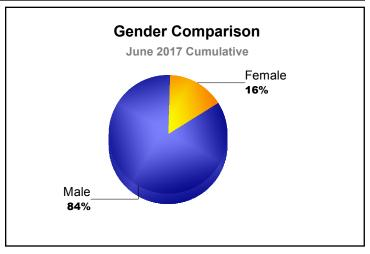
District 324B4 As of June 2017 Cumulative

Year	New Clubs	Dropped Clubs	Gain/ Loss Clubs	New Members	Charter Members	Reinstate Members	Transfer Members	Total Member Added	Total Members Dropped	Gain/ Loss Members
2012-2013	10	-5	5	482	327	57	5	871	-604	267
2013-2014	9	0	9	538	228	22	3	791	-562	229
2014-2015	10	-5	5	526	283	26	6	841	-814	27
2015-2016	5	-1	4	423	165	49	5	642	-809	-167
2016-2017	5	-4	1	632	205	69	11	917	-720	197
Average	8	-3	5	520	242	45	6	812	-702	111









MBR0065 Page 1 of 1 7/21/2017 12:50:27PM